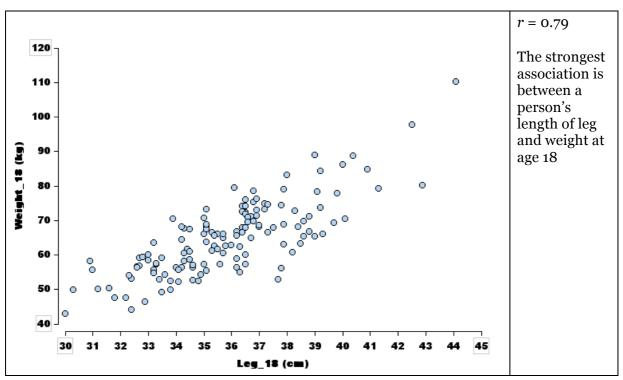


 $\label{eq:http://topdrawer.aamt.edu.au/Statistics/Misunderstandings/Difficulties-with-informal-inference/Is-there-an-association$ 

## Judging associations: Answers

Here are the labelled scatter plots. For older students (year 10) the correlation coefficients are also presented.

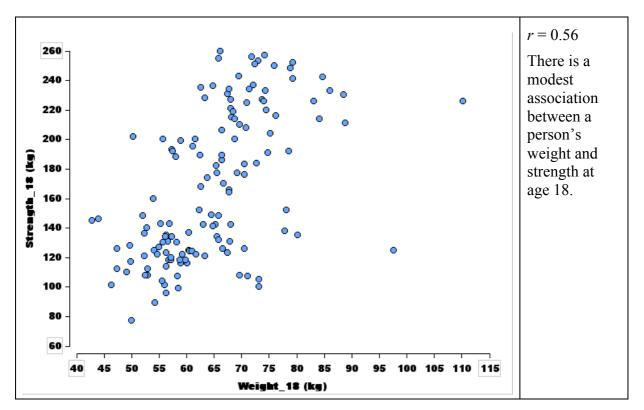


1.

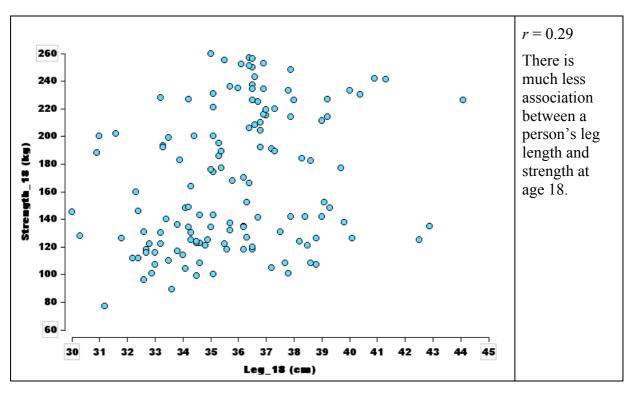
## AAMT — TOP DRAWER TEACHERS

© 2013 Education Services Australia Ltd, except where indicated otherwise. This document may be used, reproduced, published, communicated and adapted free of charge for non-commercial educational purposes provided all acknowledgements associated with the material are retained.









2.